## **Electric boiler with flow-through technology**

- Independent heat source or additional heat source for heat pump systems.
- Can be connected to many heating systems.

JÄSPI

- For detached houses as well as terraced houses, blocks of flats and industrial properties.
- Electrical resistors and control unit.
- Does not include hot water tank.
- Works with flow-through technology and requires an external circulating water pump that circulates water in the boiler.

• 15 stage control system.

The Jäspi FIL SPL electric boiler can operate as an independent heat source or it can be connected to heat pump systems as a source of backup and additional heat.

Jäspi FIL SPL is suitable for terraced houses, apartment buildings and industrial properties.

FIL SPL consists of electric heaters and a control unit and does not include a hot water tank. FIL works with flow-through technology and requires an external circulating water pump that circulates water in the boiler.

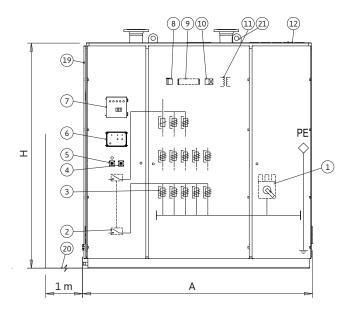
Technical information 500 - 1600	
Electrical information	
Rated voltage	400 V 3 AC 50 Hz
Control unit voltage (internally connected)	230 V 1 N AC 50 Hz +- 10 %
Secondary current of Jäspi current transformers	0-1A
Secondary current of primary current transformers	0 - 5 A
IP class	IP 20
Power steps	
Models 500 - 1600	15 steps
General	
Ambient temperature	535 °C
Max temperature	110 °C
Max pressure	10 bar
Operating temp. (electric boiler)	30-99 °C
Pipe connections	
Models 500 - 1600	DN 125
Volume	
Models 500 - 800	480 l
Models 800 - 1200	750 l
Models 1200 - 1600	1000 l
Weight	
Models 500 - 800	480 kg
Models 800 - 1200	750 kg
Models 1200 - 1600	1350 kg

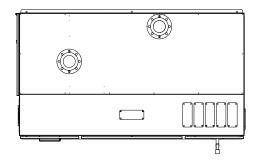
Power	Recommended fuse
500 kW	2 x (3 x 500) A
600 kW	2 x (3 x 630) A
700 kW	2 x (3 x 630) A
800 kW	3 x (3 x 500) A
900 kW	3 x (3 x 630) A
1000 kW	3 x (3 x 630) A
1200 kW	4 x (3 x 630) A
1500 kW	6 x (3 x 500) A
1600 kW	6 x (3 x 500) A

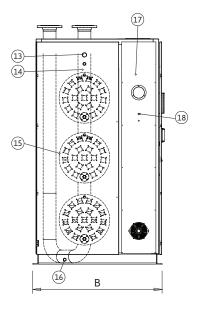
Accessories	Code
Outdoor temp sensor	M01027
Current transformers	M01026
Other accessories from our sale.	

## Jäspi FIL SPL

## FIL SPL 500-1600







- Main safety switch (AB + discon-1.
  - nector + shutdown command) Power stage contactors
  - Power stage contactors Power stage fuses Heating / backup heating switch Control voltage switch Anti-boiling protection unit Control unit / circuit board

- 3. 4. 5. 6. 7. 8. 9.

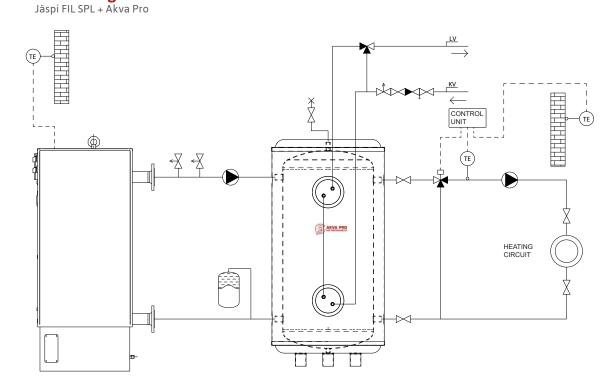
2.

- Backup heating thermostat Terminal blocks
- Time relay
  Control voltage transformer
- Electrical leads
  Anti-boiling protection sensor
  Temperature sensors (limiter and
- thermostat) 15. Electric heating elements
- 16. Drain sleeve DN15

- 17. Temperature gauge
  18. Thermostat / limiter
  19. Door for maintenance of heating
- elements 20. Space for maintenance of heating
- elements 21. Lifting lug

Model	Measurements A x B x H
500800	2000 x 1150 x 1800 mm
8001200	2000 x 1150 x 2000 mm
12001600	2000 x 1150 x 2400 mm

## **Circuit diagram L000662**





Tuotekatu 11, PL 21, 21200 Raisio phone 02 4374 600

kaukora@kaukora.fi www.jaspi.fi/en

© Kaukora Oy 02/2022 Subject to change.